

KDS D20 AND KDS D40

KONE Design signalization

KONE Design signalization for passenger elevators

KONE Design signalization adds the finishing touches to your elevator by allowing you to match the car operating panel (COP) and landing signalization with the overall car design. The wide variety of color options and patterns available make it easy to create an elevator that reflects the look and feel of your building.

Choose from our award-winning standard range, add a splash of color with the new Blocks signalization, or make the elevator experience even more fun for children with the Zoo design. For environments where visibility and accessibility are important, we now offer the high-contrast, accessible Numbers signalization.

KONE Design signalization includes:

- COPs with sleek metallic frames
- Frameless numerical floor displays
- A wide choice of colors and patterns
- Landing devices and signalization in matching colors
- User-friendly, accessible design








The KONE Design signalization combines fresh, exciting colors and unique patterns with flexibility, usability and durability. All car operating panel designs are available in both partial- and full-height versions.



Patterned colors



Patterned colors





Brown



Snow White



Ivory Black



Gray Bamboo



Brown Bamboo





Black Wire



Patterned colors



Amber Red



Blue



Orange



Green Red Diamond





Blue Diamond





Ciytlights Orange



Patterned colors



Gray



Brown



Snow White



Ivory Black



21 persons 1600 kg 15 16 13 (4) 11 (2) 9 10 78 5 6 3 4 1 2



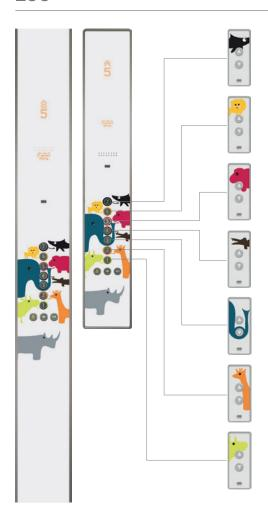


Gray Bamboo

Brown Bamboo

9









The playful design of the Zoo signalization makes using the elevator more fun for children, while also helping them to find their destination. This design is ideal for children's hospitals, day care centers and schools as well as residential buildings.



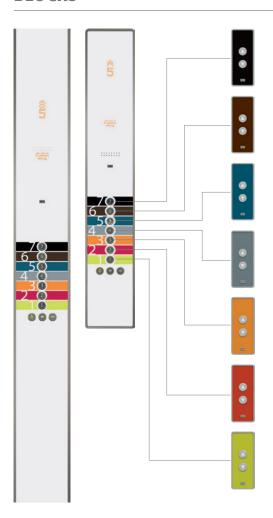
Functionality, accessibility, and fun

Our innovative new range of signalization designs provide passengers with an accessible, user-friendly elevator experience. All three new designs include easy-to-use COPs with eye-catching graphics and matching landing signalization.

These new designs help you add a splash of color and fun to your elevator design while making it even easier and more convenient for passengers to reach their destination.

- Bold and bright colors
- Colorful, fun animal designs that make it easy for children to remember their floor
- Large, high-contrast numbers combined with braille for improved accessibility
- Available in full- and partial-height, with maximum seven floor buttons





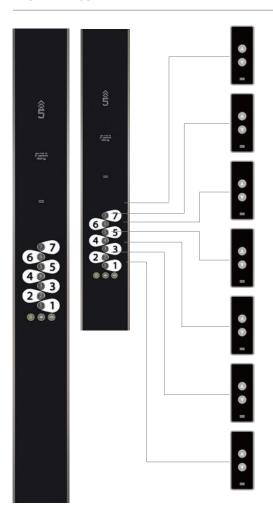




A user-friendly design that combines bold colors with clear numbering and floor information to make it even easier for passengers to find their destination.

This fresh, bright signalization design is ideal for all types of buildings, including retail environments, offices, and residential buildings. Choose landing signalization to match the colors on the COP for even better usability as well as a consistent look and feel throughout your building.

NUMBERS







High-contrast design and large, clear numbers combined with braille make it easier for passengers to find their destination in environments where accessibility is vital.

Numbers signalization is ideal for retirement homes, sheltered housing, and buildings with partially sighted or blind residents.

Visual options

Landing devices

Surface-mounted landing call stations and hall lanterns/indicators are available in eight solid colors. They can be matched to the car interior or used to color code building floors.



COP button and pressel options

Signalization buttons are available with an amber or white acceptance light.



Relief marking with mirror polished stainless steel finish.



Relief marking with brushed stainless steel finish.



Relief marking with mirror polished stainless steel finish.



Relief marking with brushed stainless steel finish.

Displays

Uncluttered, frameless numerical displays, including a scrolling dot matrix option, complete the COP's sleek look.

Further assistance of the recommended display colors for different faceplate colors from KONE representative.









Frames

KONE Design signalization frames are available with a mirror polished or satin finish.



Landing signalization devices can be surface mounted on the door frame or wall. The frame material is plastic with metallic mirror or satin finish.







Satin

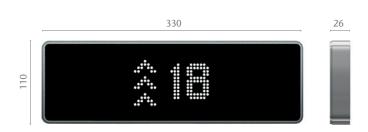
Signalization specifications

The landing call stations, hall lanterns and indicators are available in eight solid colors. See the previous page for color samples.

Hall lantern



Hall lantern indicators



Landing call station (LCS)

Landing call station with indicator (LCI)







Partial height KDS D20

200 19 Max. 24 floor buttons. 21 persons 1600 kg KOHE 3 7 6 (5) (4) 3 (A) (I) (I)

Full height KDS D40



Max. 39 floor buttons.

Note: If your building is above 39 floors, please contact your local sales representatives to get alternative solution.



KONE provides innovative and eco-efficient solutions for elevators, escalators, automatic building doors and the systems that integrate them with today's intelligent buildings.

We support our customers every step of the way; from design, manufacturing and installation to maintenance and modernization. KONE is a global leader in helping our customers manage the smooth flow of people and goods throughout their buildings.

Our commitment to customers is present in all KONE solutions. This makes us a reliable partner throughout the life cycle of the building. We challenge the conventional wisdom of the industry. We are fast, flexible, and we have a well-deserved reputation as a technology leader, with such innovations as KONE MonoSpace®, KONE EcoMod TM and KONE UltraRope TM .

KONE employs on average 40,000 dedicated experts to serve you globally and locally.

KONE OFFICES IN SOUTH EAST ASIA

Indonesia - PT. KONE Indo Elevator

Jakarta (main office)	+61 21 6570 3990
Bali	+62 361 785 8383
Makassar	+62 411 466 2780
Surabaya	+62 31 855 6383
Yoqyakarta	+62 274 284 0089

www.kone.co.id

Malaysia - KONE Elevator (M) Sdn Bhd

Kuala Lumpur (main office)	+603 7494 7500
Johor Bahru	+607 559 0885
Penang	+604 656 3222
Sabah	+6015 4818 9128

www.kone.my

Philippines - KPI Elevators, Inc.

Makati City (main office)	+632 811 2929
Cebu	+63 32 233 5790

www.kone.ph

Singapore - KONE Pte Ltd

Singapore	+65 6424 6246

www.kone.sg

Thailand - KONE Public Company Limited

Bangkok	+66 2784 6500
Dariykok	+00 2/04 0300

www.kone.co.th

Vietnam - KONE Vietnam LLC

Ho Chi Minh (main office)	+84 8 3997 53	373
Hanoi	+84 4 3974 94	ŀ45

www.kone.vn

DISTRIBUTORS IN SOUTH EAST ASIA

Brunei

Yusoki Sdn Bhd	+673 2790037

Cambodia

Comin Khmere +855 23 885 640

Laos

Comin Asia +856 30 777 4777

Myanmar

Octagon Automobile & Machinery Services Co., Ltd +95 9 8631438

Sarawak(Malaysia)

Elebest Engineering Sdn Bhd +60 82 365836

KONE Corporation

www.kone.com